

PROTECTA X LED LUMINAIRE

...... The Next Generation in Hazardous Area LED Lighting





www.XSeriesLED.com







Introducing the next generation in linear luminaires... **Protecta X**



The product of hundreds of hours of study with customers, multiple designs and numerous prototypes, the Protecta X is our largest ever investment in product development. Focusing on the benefits of LED technology and how it could be negatively impacted through installation in a linear Enclosure, our team sought to optimise LED performance in two main ways. Firstly, improving lumen output and secondly, extending the luminaire lifespan. The Protecta X is the result of our work.

Be prepared to break the linear mould.

Meet The Team

Our world-class team have worked tirelessly throughout the design and development of the Protecta X to provide a luminaire that will delight our end users.

Paolo Camillo

With over 10 years' experience as designer, Paolo's area of specialism is Mechanical Engineering. During this project, he has been committed to optimising the lifespan of the product.

Michael Truswell

Specialising in Mechanical Engineering and LED Product Design, Michael has been responsible for improving the lumen output of the Protecta X and making it easy for end users to install.

Ken Eddleston

Ken has over ten years of experience in lighting design. As Lighting Product Manager, he is responsible for supporting every aspect of this project from concept to completion.

James Ellerker


Beginning his career in manufacturing, our Project Manager, James, used his vast experience to ensure that the Protecta X development process followed a detailed timeline!

Breaking the Linear Mould

For over 50 years, traditional 2ft and 4ft linear luminaires have dominated low level lighting applications in hazardous and industrial areas. The linear shape of the enclosures has been dictated by the length of the conventional fluorescent lamps they housed, for example, 18W lamps in a 2ft linear.

That same shape is still commonly in use now, but why? The most obvious answer is that is how a linear should look. By retrofitting some LEDS into a traditional enclosure, users will be able to easily reap all the benefits of LED, right? The truth is, they won't. To get the most out of LED technology, the LED array must be placed at the centre of the design, not installed within an old enclosure.

That's where the Protecta X comes in.



- Longest Lifespan
- Revolutionary Design
- Optimised Lumen Output

Small but Powerful

Optimised lumen output

The Protecta X incorporates specialised optics over the LED chips to ensure that it delivers the performance of a 4ft linear in a smaller, lightweight product. The optics control the light to ensure a targeted bright, white output with minimal wasted spill light.

The luminaire's optics are available in variety of distinct distributions, allowing it to illuminate a variety of typical site applications from handrails to highbays. A higher, more focused output means fewer luminaires on site, reducing installation and inspection times.

Market Leading Efficacy

Ensuring the lowest lifetime cost

Effective thermal management techniques, combined with the use of highly efficient LEDs and optics, all contribute to a market-leading efficacy of \geq 135lm/W and provides up to 50% energy savings compared to traditional fluorescent fixtures. Therefore, the Protecta X offers the lowest lifetime cost for our end users.



Effortless Installation



- Easy Installation & Maintenance
- 120,000 hour Life Span
- Market-Leading Lumen Output
- 50% Energy Savings vs Fluorescent Luminaires



We know that every extra minute our end users spend on the installation and maintenance of luminaires is a waste, not just of time, but of money.

That's why the Protecta X incorporates a variety of features to ensure the lowest lifetime cost on the market. From the X's innovative battery stick, to its market-leading efficacy, the Protecta X is built to make our end users lives easier.

Read on to discover more features or get in touch via info@chalmit.com to speak to a member of our expert team.

Keeping it Cool

Thermal management for a luminaire that lasts longer


In theory, the Protecta X has a maintenance free lifespan of 120,000 hours at 25°C ambient. However, it can be difficult to ensure that the lifespan is achieved as the single biggest factor in defining product life is temperature. The Protecta X's design incorporates a variety of techniques to keep the luminaire cool so that it achieves the expected lifespan of the LEDs and driver it houses.

Separate LED's and Driver

In a traditional linear, the LEDs and driver are housed in the same GRP enclosure, causing heat to build up and shorten the life of both components. The Protecta X design separates the driver and LED enclosures, allowing a flow of air between them to efficiently dissipate the heat generated. The small air gap between the wings and central body also prevents the collection of dust and particulates and allows water run-off to keep the thermals as low as possible.

Marine Grade Aluminium Construction

The poor conductive properties of plastic mean that in a linear enclosure, heat just gets trapped. The Protecta X's marine grade aluminium construction ensures that heat has a direct route from inside the enclosure via an efficient conductor.



Putting the customer at **the Centre**

Before the Protecta X concept was created, our team carried out an extensive voice of the customer survey. There were two key pieces of feedback that came back because of this:

Battery maintenance on battery-backed Emergency products can be problematic.
 Installation of Cable and Glands in linear luminaires is difficult and time-consuming.

To solve these issues, our team have designed an innovative battery stick and a front access panel for cable and gland installation.

Innovative Battery Stick

The Emergency Protecta X is powered by an innovative battery stick which can be easily slotted in and out of the side of the luminaire, even after if has been installed on site, and without needing to access/ open the driver enclosure. This way, if customers encounter any discharge issues with the battery, they can replace the stick in minutes. They even have the option to purchase the battery stick when they're ready to commission the luminaire.

Front Access Panel

Gone are the days of removing everything from a linear Enclosure, including the LED array, to install wiring. The Protecta X's front access panel means there's no need to take the Enclosure apart – just take off the front panel, wire and go!

Single Wing Option

The Protecta X is available as a double wing luminaire as standard but a single wing version is available on request, for certain applications. The single wing design is ideal for handrail mounting (≈ 0.8 m) and offers a focused output with no wasted spill light as well as easy access for installation and maintenance.



The next generation in LED linear luminaires, the Protecta X's revolutionary design puts LED at the centre to provide the performance of a 4ft linear in a lightweight and slimline package. With a robust enclosure and excellent IP, the Protecta X is suitable for use in the world's most arduous environments. Expected useful life to 70% of the initial lumens (L70) is >200,000 hours at 25°C, with an incredible 90,000 maintenance free hours at 60°C. For a luminaire with the longest life, the highest output and market-leading efficacy, choose the **Protecta X**.



Mounting Options

Ceiling. Wall. Suspended. Pole. Handrail.

Standard Specification

Protecta X Ex eb LED Linear

| Type of Protection | Ex db eb mb op is IIC T4 Gb (Flameproof, Increased Safety, Encapsulation) |
|-------------------------------------|--|
| ATEX Classification | Group II Category 2 GD |
| Area Classification | Zone 1 and 21 areas to EN 60079-10-1 and EN 60079-10-2 |
| Certificate | EU Type Examination Certificate CML18ATEX3358X IECEx Certificate of Conformity IECEx CML 18.0167X |
| Coding | Ex db eb mb op is IIC T4 Gb Ex mb op is tb IIIC T85°C Db IP6X |
| Enclosure | Marine grade aluminium body with polycarbonate diffuser. Driver enclosure with epoxy powder finish (RAL 9005) |
| Geartray | Aluminium |
| Entry | 4 x M20 cable entries - 2 at each end [3 cable entries on Emergency with battery stick] |
| Termination | 3 core 4mm ² max conductor [4 core on Emergency] with looping one end and 16A rating through wiring |
| Installation | 2 x M8 mounting points located on the rear of the body |
| Control Gear | Electronic Driver |
| Colour Temperature (CCT) | 5000K (Cool White) |
| Colour Rendering Index (Ra) | >70 |
| Maintenance | Front access panel with Torx screws |
| LED Lifetime @ 60°C Ambient | L70 > 200,000hrs |
| Maintenance Free Lifetime @ Ambient | 120,000hrs @ 25°C; 90,000hrs @ 60°C |
| Battery | Swappable Ni-MH (6V) battery stick [Emergency version only] |
| Emergency Duration | 90 mins (25% output) |
| Ingress Protection | IP66/67 to EN 60529 |
| Surge Protection | 4kV |
| Electrical Supply | 110-277V AC, 50/60Hz 127-250V DC |

Features

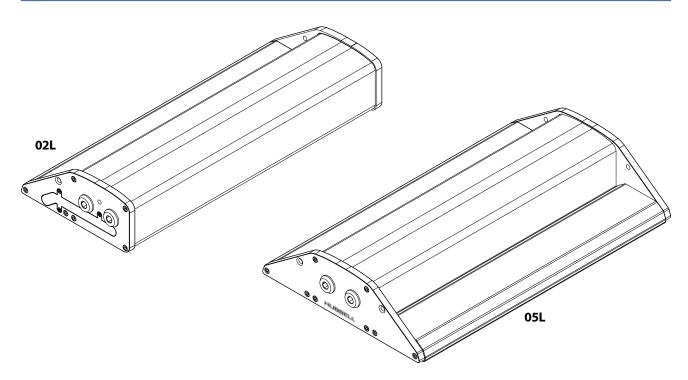
- Highly Energy Efficient >135lm/W
- Screwless mains terminals
- Multiple beam distributions available
- Front access cover for easy termination
- ◆ >90,000 maintenance free hours at 60°C
- Externally accessible battery stick for ease of maintenance

| Std. Cat No. | Delivered Output | Power Consumption | Tclass | T°C (Dust) | Ambient °C | Weight |
|----------------|------------------|-------------------|--------|------------|------------|--------|
| PRXB/02L/LE | 2600 lm | 16W | T4 | 85 | -40 to +60 | 7.1kg |
| PRXB/05L/LE | 5200 lm | 36W | T4 | 85 | -40 to +60 | 9.1kg |
| PRXB/02L/LE/EM | 2600 lm | 18.5W | T4 | 85 | -25 to +60 | 7.6kg |
| PRXB/05L/LE/EM | 5200 lm | 38.5W | T4 | 85 | -25 to +60 | 9.6kg |

| Options - Suffix to Catalogue No. | | | | |
|-----------------------------------|---|------|--|--|
| /M25 | M25 cable entries | /3H | 3 hour battery duration (12.5% output) | |
| /LBE | Looping both sides [Non Emergency only] | /4K | 4000K (Neutral White) LED Strips | |
| /EL | Extra live termination facility (to match emergency circuit) | /SC | Screwed connection terminal block (up to 6mm ² conductors) | |
| /EMI | Internal battery pack [replace /EM with /EMI] | /BNI | Batteries not included [Emergency version only] | |
| /NST | Non Self Test [Emergency version only] | /DM | DALI Dimmable driver | |
| /ASL | Asymmetric along Length | /M | Medium Beam | |
| /ASW | Asymmetric along Width [05L version only] | /BP | Zinc plated brass plugs | |

Accessories order separately

| | Order Code |
|---|--------------|
| Pole mounting bracket assembly (38-42mm diameter poles) | SPOL4-100001 |
| Pole mounting bracket assembly (48-52mm diameter poles) | SPOL4-100002 |
| Pole mounting bracket assembly (58-62mm diameter poles) | SPOL4-100003 |
| Hook type ceiling bracket assembly | SPRO4-0005 |
| Flush mounted wall bracket assembly | SPRO4-0006 |
| Ceiling bracket assembly | SPRO4-0002 |
| Standard wall mounting outreach bracket (use with SPOL4-100001) | NPRO4-0008 |
| Eyebolt mounting assembly | SPRO5-0005 |





The next generation in LED linear luminaires, the Protecta X's revolutionary design puts LED at the centre to provide the performance of a 4ft linear in a lightweight and slimline package. Offering a robust enclosure, excellent IP and a variety of features to make installation and maintenance effortless, the Protecta X is ideal for industrial environments. Expected useful life to 70% of the initial lumens (L70) is >200,000 hours at 25°C, with an incredible 90,000 maintenance free hours at 60°C. For a luminaire with the longest life, the highest output and market-leading efficacy, choose the **Protecta X**.



Mounting Options

Ceiling. Wall. Suspended. Pole. Handrail.

Standard Specification

| Protecta X LED Linear | | | | |
|-------------------------------------|--|--|--|--|
| Enclosure | Marine grade aluminium body with polycarbonate diffuser. Driver enclosure with epoxy powder finish (RAL 9005) | | | |
| Geartray | Aluminium | | | |
| Entry | 4 x M20 cable entries - 2 at each end [3 cable entries on Emergency with battery stick] | | | |
| Termination | 3 core 4mm ² max conductor [4 core on Emergency] with looping one end and 16A rating through wiring | | | |
| Installation | 2 x M8 mounting points located on the rear of the body | | | |
| Control Gear | Electronic Driver | | | |
| Colour Temperature (CCT) | 5000K (Cool White) | | | |
| Colour Rendering Index (Ra) | >70 | | | |
| Maintenance | Front access panel with Torx screws | | | |
| LED Lifetime @ 60°C Ambient | L70 > 200,000hrs | | | |
| Maintenance Free Lifetime @ Ambient | 120,000hrs @ 25°C; 90,000hrs @ 60°C | | | |
| Battery | Swappable Ni-MH (6V) battery stick [Emergency version only] | | | |
| Emergency Duration | 90 mins (25% output) | | | |
| Ingress Protection | IP66/67 to EN 60529 | | | |
| Surge Protection | 4kV | | | |
| Electrical Supply | 110-277V AC, 50/60Hz 127-250V DC | | | |

Features

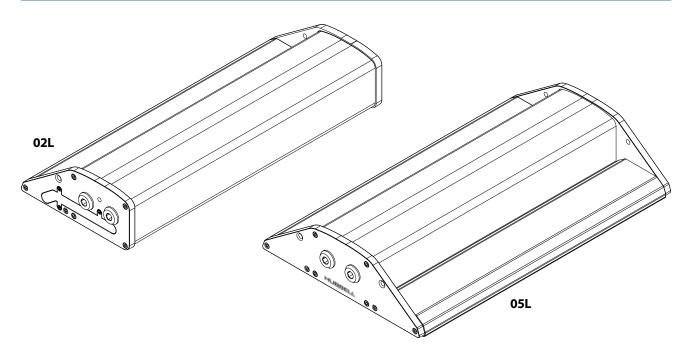
- Highly Energy Efficient >135lm/W
- Screwless mains terminals
- Multiple beam distributions available
- Front access cover for easy termination
- >90,000 maintenance free hours at 60°C
- Externally accessible battery stick for ease of maintenance

| Std. Cat No. | Delivered Output | Power Consumption | Ambient °C | Weight |
|----------------|------------------|-------------------|------------|--------|
| PRXI/02L/LE | 2600 lm | 16W | -40 to +60 | 6.8kg |
| PRXI/05L/LE | 5200 lm | 36W | -40 to +60 | 8.8kg |
| PRXI/02L/LE/EM | 2600 lm | 18.5W | -25 to +60 | 7.3kg |
| PRXI/05L/LE/EM | 5200 lm | 38.5W | -25 to +60 | 9.3kg |

| Options - Suffix to Catalogue No. | | | | |
|-----------------------------------|---|------|--|--|
| /M25 | M25 cable entries | /3H | 3 hour battery duration (12.5% output) | |
| /LBE | Looping both sides [Non Emergency only] | /4K | 4000K (Neutral White) LED Strips | |
| /EL | Extra live termination facility (to match emergency circuit) | /SC | Screwed connection terminal block (up to 6mm ² conductors) | |
| /EMI | Internal battery pack [replace /EM with /EMI] | /BNI | Batteries not included [Emergency version only] | |
| /NST | Non Self Test [Emergency version only] | /DM | DALI Dimmable driver | |
| /ASL | Asymmetric along Length | /M | Medium Beam | |
| /ASW | Asymmetric along Width [05L version only] | | | |

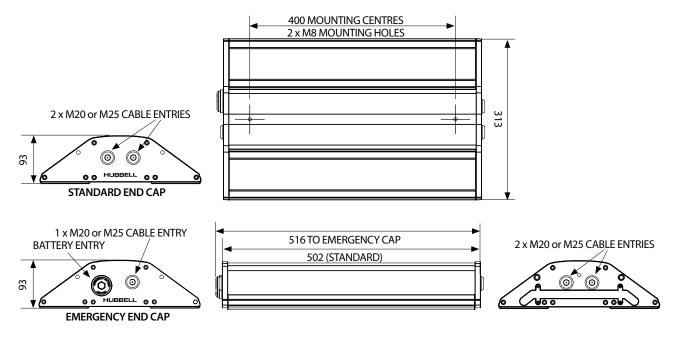
Accessories order separately

| | Order Code |
|---|--------------|
| Pole mounting bracket assembly (38-42mm diameter poles) | SPOL4-100001 |
| Pole mounting bracket assembly (48-52mm diameter poles) | SPOL4-100002 |
| Pole mounting bracket assembly (58-62mm diameter poles) | SPOL4-100003 |
| Hook type ceiling bracket assembly | SPRO4-0005 |
| Flush mounted wall bracket assembly | SPRO4-0006 |
| Ceiling bracket assembly | SPRO4-0002 |
| Standard wall mounting outreach bracket (use with SPOL4-100001) | NPRO4-0008 |
| Eyebolt mounting assembly | SPRO5-0005 |

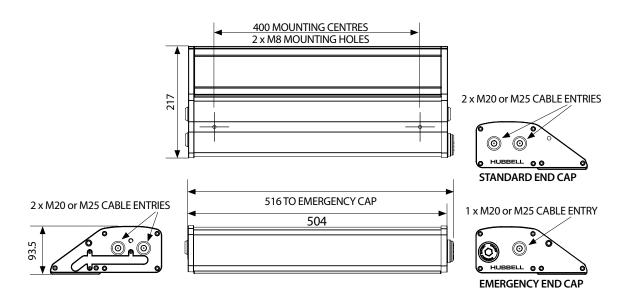


Dimensioned Drawings

PROTECTA X - 05L



PROTECTA X - 02L











CHALMIT_PROTECTAX_V1_APRIL 2019



Chalmit